

# O. Henry's The Gift of the Magi

and other stories

**Student Learning Materials** 

# Published by

The Office of English Language Programs

Bureau of Educational and Cultural Affairs

**United States Department of State** 

Washington, D.C. 20037

americanenglish.state.gov

In this publication, there are many links to other websites. These links to websites do not constitute an endorsement by the U.S. Department of State of the site or the opinions presented therein.

Photographs © Shutterstock.com





# WHILE-READING ACTIVITY 2: MAKING A STORY STRUCTURE MAP

Like other stories written by O. Henry, "Hearts and Crosses" has an unexpected storyline surrounding the relationship between Webb and Santa. The Story Structure Map below follows the characters, setting, problem, resolution, and main events. It may help to develop an overview of the story.

#### **Directions:**

Title:

Complete the Story Structure Map by filling in the blanks with information from the story. Write down the problem in the story and complete events two to five.

**Main Characters:** 

# **Story Structure Map**

<u>Hearts</u> and <u>Crosses</u>	Webb-Yeager and Santa McAllister Yeager	
Setting: The Nopalito Ranch and the Seco Ranch in Texas	Problem (pp. 26-28):           Webb	
	Events	
1. At the restaurant (pp. 26-27)  Webb drank with Baldy and got some ideas from him.	6. Resolution (p. 33-34): Webb saw the heart and cross sign on the cow and hurried back to the Nopalito Ranch.	
•	1	
2. At the Nopalito Ranch (p. 30)	5. At the Nopalito Ranch (p. 33)	
Webb disagreed	Santa marked	
•	•	
3. At the Nopalito Ranch (p. 31)  Webb left	4. At the Nopalito Ranch (p. 32)  Santa was contacted	

# POST-READING ACTIVITY 1: FOLLOW THE HEART AND CROSS SIGN

In this story the sign of a heart with a cross is used as a symbol of love from Santa to Webb. This heart and cross sign is mentioned several times throughout the story. Each time the sign is mentioned, it is associated with a special moment or event. Noticing the situations where the sign is mentioned in the story will help you see the love between Webb and Santa.

#### Directions:

- 1. Read the story and underline the words whenever the heart and cross sign is mentioned.
- 2. In the column *Moment When the Sign Is Mentioned*, complete the sentences with information about that moment in the story.

Page Number	People Involved	Moment When the Sign Was Mentioned
p. 28	Baldy and Webb	Webb and Baldy talked about the sign when they <u>stopped to say</u> goodbye at Dry Lake.
p. 29	Santa and Webb	Santa sent the sign to Webb when she
p. 34	Quinn and Wilson	Quinn noticed the sign on the white cow after Webb



## POST-READING ACTIVITY 2: CHARACTER TRAIT WEB

Santa and Webb are the two main characters in the story. Each character in this story has qualities or features. We usually describe these qualities with descriptive words called *adjectives*. This activity will help you study some adjectives that can be used to describe and analyze characters.

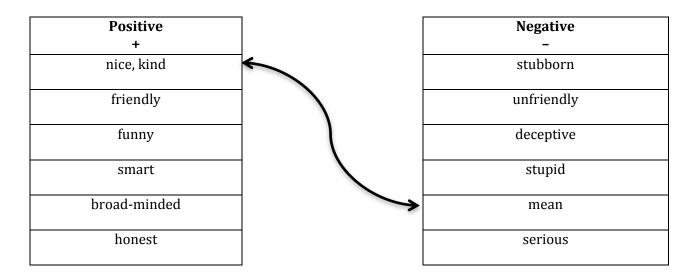
#### PART 1: DESCRIPTIVE WORDS

#### Directions:

1. Study the adjectives and their definitions in the table below.

Adjective	Definition	
nice, kind	Wanting and liking to do good things and bring happiness to others	
serious	Not joking or funny	
broad-minded	Willing to accept opinions that are different from your own	
unfriendly	Not friendly, not showing kind or friendly feelings	
honest	Not hiding the truth about someone or something	
funny	Causing laughter	
stupid	Lacking the ability to learn and understand things	
mean	Not kind to people, cruel	
friendly	Nice, warm, and helpful to others	
stubborn	Refusing to change your ideas	
smart	Intelligent and very good at learning	
deceptive	Likely to make someone believe something that is not true	

2. Match the *positive* adjectives in the left column with the *negative* adjectives that have the *opposite* meaning in the right column. Draw lines to connect the adjectives in each pair. An example is given.



#### PART 2: CHARACTER ANALYSIS

## **Directions:**

- 1. Read the story again. This time focus on the qualities of the main characters.
- 2. Fill in the *Character's Qualities* boxes with at least one adjective describing the character's actions. The first "Character's Qualities" box describing Webb Yeager's actions has been completed as an example. Use adjectives from *Part 1* of this activity.

	Character's Actions	Character's Qualities
	"Goodbye, Baldy," said Webb. "I'm glad I saw you and had this talk." (p. 29)	kínd/fríendly
Webb says to Old McAllister: "And now you can start killing me. You have plenty of time. I haven't anything to fight with." (p. 29)  "I was wrong," said Webb Yeager. "I was a – and he named a small animal with a bad smell, an animal no one likes." (p. 34)		

3. Do the same analysis for the other main character, Santa. Fill in the *Character's Qualities* boxes with at least one adjective describing her actions.

	Character's Actions	Character's Qualities
Santa Yeager	"It's our sign," she said. "Hearts and crosses. To love and to suffer – that's what they mean." (p. 29)	
	"Let's say no more about it. What are you waiting for, Bud?" (p. 30)	
	"I wish you success," she said, with a sudden coldness. (p. 31)	

Answers may vary.

# **Story Structure Map**

## Title:

Hearts and Crosses

## Main Characters:

Webb Yeager and Santa McAllister Yeager

## **Setting:**

The Nopalito Ranch and the Seco Ranch in Texas

# **Problem (pp. 26-28):**

Webb <u>wanted to be the head of</u> the ranch.

# **Events**

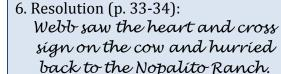
1. At the restaurant (pp. 26-27)

Webb drank with Baldy and got some ideas from him.



2. At the Nopalito Ranch (p. 30)

Webb disagreed <u>with Santa on</u> business.





5. At the Nopalito Ranch (p. 33)

Santa marked the heart and cross sign on a white cow so Webb would know she wanted him to come home.



3. At the Nopalito Ranch (p. 31)

Webb left <u>the Nopalito Ranch</u> <u>and went to work as foreman</u> <u>at the Seco Ranch.</u>



4. At the Nopalito Ranch (p. 32)

Santa was contacted <u>by Webb about</u> <u>purchasing cattle for the Seco</u>
Ranch.

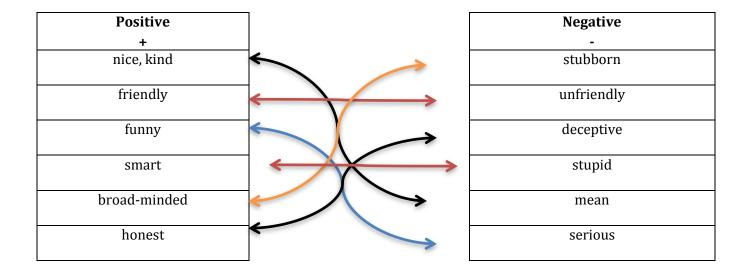
# POST-READING ACTIVITY 1: FOLLOW THE HEART AND CROSS SIGN

Answers may vary.

Page Number	People Involved	Moment When the Sign Was Mentioned
p. 28	Baldy and Webb	Webb and Baldy talked about the sign when they <u>stopped</u> to say goodbye at Dry Lake.
p. 29	Santa and Webb	Santa sent the sign to Webb when she was sick.
p. 34	Quinn and Wilson	Quinn noticed the sign on the white cow after Webb <u>went</u> <u>back to the Nopalito Ranch</u> .

# POST-READING ACTIVITY 2: CHARACTER TRAIT WEB

## PART 1: DESCRIPTIVE WORDS



# PART 2: CHARACTER ANALYSIS

Answers may vary.

	Character's Actions	Character's Qualities
	"Goodbye, Baldy," said Webb. "I'm glad I saw you and had this talk." (p. 29)	kind/friendly
Webb Yeager	Webb says to Old McAllister: "And now you can start killing me. You have plenty of time. I haven't anything to fight with." (p. 29)  "I was wrong," said Webb Yeager. "I was a – and he named a small animal with a bad smell, an animal no one likes." (p. 34)	

Santa Yeager	Character's Actions	Character's Qualities
	"It's our sign," she said. "Hearts and crosses. To love and to suffer – that's what they mean." (p. 29)	kínd/smart
	"Let's say no more about it. What are you waiting for, Bud?" (p. 30)	stubborn/mean
	"I wish you success," she said, with a sudden coldness. (p. 31)	serious/unfriendly